

Madawaska Valley Gardening Club

2020 Yearbook





Member of the Ontario Horticultural Association since 1990 as the Madawaska Valley Horticultural Society



2020 EVENTS CALENDAR

JAN	NU/	ARY	§				FE	BRI	JAR	Y				M	ARC	н					Important dates
\$	м	τ	w	т	F	S.	5	м	τ	W	т	F	\$	\$	м	т	w	T	F	s	Regular morenge @ 7:30
			1	2	3	4							1	1	2	3	4	5	6	7	Meet & Greet @ 7:00
5	6	7	8	9	10	11	2	3	4	5	6	7	8	8	9	10	11	12	13	14	January 16: AGM, Trivia Night
12	13	14	15	16	17	18	9	10	11	12	13	14	15	15	16	17	18	19	20	21	February 20: Regular Meeting
19	20	21	22	23	24	25	16	17	18	19	20	21	22	22	23	24	25	26	27	28	March 19: Regular Meeting
26	27	28	29	30	31		23	24	25	26	27	28	29	29	30	31					
AP	RIL						M	٩Y						្យប	NE						
5	М	т	w	т	F	5	5	М	т	w	т	F	5	\$	М	т	w	т	F	5	April 16: Regular Meeting
			1	2	3	4						1	2		1	2	3	4	5	6	May 21: Regular Meeting
5	6	7	8	9	10	11	3	4	5	6	7	8	9	7	8	9	10	11	12	13	May 23: May Plant Sale
12	13	14	15	16	17	18	10	11	12	13	14	15	16	14	15	16	17	18	19	20	June 18: Strawberry Social
19	20	21	22	23	24	25	17	18	19	20	21	22	23	21	22	23	24	25	26	27	
26	27	28	29	30			24	25	26	27	28	29	30	28	29	30					
							31														
jui	Y						AL	JGL	IST					SE	PTE	MB	ER				
s	М	T	W	т	ş	\$	\$	М	T	W	Т	F	\$	5	М	Т	W	т	F	\$	July 12: Garden Tour
			1	2	3	4							1			١	2	3	4	5	July 16: Garden BBQ & Auction
\$	6	7	8	9	10	11	2	3	4	5	6	7	8	6	7	8	9	10	п	12	August 20: Regular Meeting
12	13	14	15	16	17	18	9	10	11	12	13	14	15	13	14	15	16	17	18	19	August 22: Flower & Veg Show
19	20	21	22	23	24	25	16	17	18	19	20	21	22	20	21	22	23	24	25	26	September 17: Plant Auction
26	27	28	29	30	31		23	24	25	26	27	28	29	27	28	29	30				
							30	31													
00	то	BEI	R				N	OVE	MB	ER				DE	CE	MBI	ER				
\$	М	т	W	т	F	s	5	м	т	W	т	F	\$	5	м	т	w	т	F	s	
				1	2	1	1	2	1	4	5	6	7			1	2	3	4	5	October 15: Seed Exchange
4	5	6	7	8	9	10	8	9	10	11	12	13	14	6	7	8	9	10	11	12	November 19 Potluck &

 I
 2
 3
 4
 5
 October

 6
 7
 8
 9
 10
 11
 12
 Novembe

 13
 14
 15
 16
 17
 18
 19
 Fr

 20
 21
 22
 23
 24
 25
 26
 December

 27
 28
 29
 30
 31
 10
 11
 10

October 15: Seed Exchange November 19: Potluck & Food Bank Donations December: No meeting

Happy New Year! See you 21 January 2021!





11 12 13 14 15 16 17

18 19 20 21 22 23 24

25 26 27 28 29 30 31



15 16 17 18 19 20 21

22 23 24 25 26 27 28

29 30

Table of Contents

- 2 President's Message
- 3 Did You Know? Society Information
- 4 Executive Officers
- 5 Committee Leaders and Convenors
- 6 Yearbook Photo Contest and Past Winners
- 7 Things to Remember, General Information
- 8 Society Awards
- 9 Word Search
- 10 January Meeting + AGM
- II February Meeting
- 12 March Meeting
- 13 April Meeting
- 14 May Meeting & Events
- 15 June Meeting
- 16 July Garden BBQ & Garden Tour
- 17 August Meeting, Flower & Veg Show Info
- 18 September Meeting & Plant Auction
- 19 October Meeting & Seed Exchange
- 20 November Meeting, Potluck & Elections
- 21 Rules For Exhibitors
- 22 Flower & Veg Show Categories
- 28 Membership List
- 31 Thanks to Our Sponsors
- 38 Volunteer Hours List



The Joy of Garden! Photo by Colina Taylor

President's Message





Welcome to 2020!

Another year has begun. I know that the snow is still covering everything right now but there are only 3 months until we can plant seeds and only five months until we can begin gardening.

This is my second year serving as president. I am looking forward to another wonderful year. It is the 30th Anniversary of the Madawaska Valley Horticultural Society, now known as the Madawaska Valley Gardening Club. And together we have some celebration planning to do! More later on that when we meet.

I would like to thank the Board of Directors for all their incredible work. Without them there would be no plant sale, speakers, garden tour, bus trip or a Flower and Vegetable Show. They take care of the money, Facebook, membership, website, the yearbook, make sure we have coffee, tea and treats at each meeting, find the door prizes, judge our exhibits, make sure we all stay in touch through emails and coordinate the adopt-a-beds program. Each one contributes so that each meeting and event goes smoothly and this is all done with a lot of cooperation and fun.

Thank you to everyone who worked on the Adopt-a-Beds. I know it is hard work, but it shows all the love there is for this little piece of paradise we live in. These gardens make our township a lot more inviting for visitors and have contributed greatly to us winning 5 Blooms again last year in the Communities in Bloom Competition.

Happy Gardening! Jeneene Brunton, President

Did you know? Society Information

The first general meeting of the Madawaska Valley Horticultural Society was held in Combermere on February 15, 1990.

On August 22, 1990, the Honorable Davis Ramsey, Minister of Agriculture and Food approved the incorporation of the Madawaska Valley Horticultural Society under the Agricultural and Horticultural Act.



On September 15, 1990, Barbara Commandant, Charter President received our Charter Certificate.

Our Society's official flower is the Lily of the Valley.

We are a member of the Ontario Horticultural Association, created in 1906. The objective of the O.H.A. is dedicated to the advancement of all horticulture through the use of 19 individual districts throughout Ontario.

On January 17, 2019, our membership voted to adopt a second name, the Madawaska Valley Gardening Club, while retaining our original charter name for legal purposes.

You will find a wealth of gardening information at the O.H.A. website:

www.gardenontario.org

Carden Ontario

Please also visit our own club's website, complete with current event updates, schedules, contact info, and an online version of this Yearbook:

www.mvgardeningclub.ca



Executive Officers

President Past President Ist VP 2nd VP Treasurer Secretary Jeneene Brunton Peter Dolan Eden Guidroz Ritsuko Honda Connie Colton Terry Newcombe



Top row: Jeneene, Peter, Eden, Ritsuko, Connie Middle row: Terry, Katrina, Maryjka, Enis Lower Row: Sandy, Sharon, Georgina, Stephanie

Directors:

Term Expiring December 2020

Katrina Boguski Maryjka Mychajlowycz Enis Yarascavitch Term Expiring December 2021

Sandy Kingsmith Sharon Mahussier Georgina Van Hoof Stephanie Parks

Past Presidents

Barbara Commandant	1990
Lynne Yantha	1993-94
Stan Suter	1996-98
Christopher Hicks	2000-02
George Evans	2005-06
Peter Langtvet	2009-10
Cheryl Kydd	2013-14
Peter Dolan	2017-18

Helene Thurston	1991-92
David Newing	1995
Margaret Pick	1999
Helen Maika	2003-04
Gary Hedderson	2007-08
Don Isbister	2011-12
Sharon Mahussier	2015-16

"Volunteers don't necessarily have the time. They just have the heart." Elizabeth Andrew

COMMITTEE Leaders and Convenors for 2020:

ADOPT-A-BEDS:	Township Liason: Julie Zurakowski
	Combermere: Colina Taylor, Bernice Boehme, Don & Ann Isbister
	Barry's Bay: Ritsuko Honda, Eden Guidroz, Faith Archer, Don Webb,
	Sandy Kingsmith, Gwynne Foster, Rose Yantha, Sharon Mahussier,
	Peter Dolan, Jeneene Brunton
GARDEN TOUR:	Ritsuko Honda
DOOR PRIZES:	tba
HISTORIAN/ARCHIVES:	Cathie Corrigan
MEMBERSHIP:	Katrina Boguski
MONTHLY COMPETITIONS:	Ritsuko Honda, Rose Yantha & Wendy Zakrzewski
NOMINATIONS :	Ritsuko Honda/Eden Guidroz/Sharon Mahussier
PHOTO COMPETITION:	Convenor: Peter Dolan
	Judge: Jamie Harron
MAY PLANT SALE :	tba
FLOWER & VEGETABLE SHOW:	Convenor: tba
	Inez Boehme Tea: Shirley Yantha, Sandy Kingsmith, Ann Isbister
	Classes & Participation: Sharon Mahussier, Ritsuko Honda,
	Rose Yantha, & Wendy Zakrzewski Prizes: Terry Newcombe
PUBLIC RELATIONS:	Ritsuko Honda
PROGRAM COORDINATOR:	Colina Taylor & Anna Dolan
KITCHEN COORDINATOR:	tba
WEBSITE & A/V SUPPORT:	Terry Newcombe
FACEBOOK:	Katrina Boguski
YEARBOOK:	Peter Dolan



Photo by Colina Taylor

YEARBOOK PHOTO CONTEST

As part of our annual Flower and Vegetable Show in August, our members and the visiting public will be selecting the 'People's Choice' from the photo competition entries. That photo will be published on the front cover of the next year's MVHS Yearbook.

The deadline for submission is July 16, to be handed in at the annual Garden BBQ or earlier.

See the new photo competition rules on page 21.

The photos submitted may be either 4" x 6" or 5" x 7". Each photo should be individually mounted on copy paper or light weight card stock (like the cover of this yearbook). The border around a photo should be no more than 1/2".

People's Choice from Previous Years:

2008 Miriam Hedderson	"My Pride And Joy"
2009 George Evans	"Lily Mania"
2010 Cheryl Kydd	"My Best"
2011 Don Isbister	"Up Close And Personal"
2012 Ritsuko Honda	''Pretty In Pink''
2013 Don Isbister	"Iris"
2014 Karen Wagner	"Pink Lady's Slippers"
2015 Yvonne Leonard	''Full Of Life''
2016 Karen Wagner	''At A Peak''
2017 Wendy Zakrzewski	"Where The Bee Sips"
2018 Wendy Zakrzewski	"Sipping Spiked Nectar"
2019 Bob Corrigan	''Return Of The Monarch''
2020 Kim Hanewich	''Flights of Fancy''



"Shadow Play" by Anna Dolan, 2019

THINGS TO REMEMBER!

We meet every 3rd Thursday of the month (except July and December)

at 7.30 pm at the Opeongo Senior's Centre, 19 Stafford Street, Barry's Bay.

From 7.00 pm to 7.30 pm there will be a social with coffee and tea!



Bring your monthly competition exhibits.

Bring your enthusiasm.

Bring your indoor footwear when the weather is wet.

Check each month for exhibit classes to enter in that month's meeting.

Points are accumulated during the year for all entries.

Special Events:



AGM, Trivia Night January 16 Combermere Plant Sale - May 23 Bus Tour - TBA Strawberry Social - June 18 Garden Tour – July 12 Garden BBQ & Auction - July 16 Flower & Veg Show - August 22 Plant Auction - Sept. 17 Seed Exchange – Oct 15 Christmas Potluck - Nov. 19 (Bring Foodbank Donation)



Anyone who volunteers to open their garden for the July 12 Garden Tour will receive a free membership for the following year!

Get the latest Society news on Facebook: Madawaska Valley Horticultural Society.

Please also visit our own club's website, complete with current event updates, schedules, contact info, and an online version of this Yearbook:

www.mvgardeningclub.ca

AWARDS:

Our society has two complimentary but different awards that can be won by our members. One is a competitive award, based on points accumulated and the other is a participation award, based on an outstanding level of participation. Both awards are to be given out after our annual Flower & Vegetable Show, thereby creating a year's worth of exhibiting from September of the first year to August of the second year, inclusive. Name plates will be engraved by the Society.

Exhibitor Of The Year: Marg And Stan Suter Award

This award was first given out in 1997. It is given to the person who has accumulated the most points throughout the year, in our monthly competitions and in the annual flower and vegetable show, held in August. As per Marg and Stan's desire, this trophy can only be won once. In the case where the same person is eligible to win it a second time, the trophy will be awarded to the next participant who has not won previously.



Terry Newcombe 2019 Exhibitor of the Year

The Joan Kydd Memorial Award

This award was established to promote participation in the monthly and annual competitions. It is based on participation level, not on the points accumulated throughout the year. To be given to a member for submitting the most entries in the monthly competitions and in the annual flower and vegetable show. The overall yearly total will be calculated, not just the entries submitted at one contest. Recipients can retain the award for the year and present it to the next winner in the following year.



Rose Yantha 2019 Joan Kydd Memorial Award Madawaska Valley Gardening Club

					<u>v</u>	VO	RD S	SEA	RC	1					
S	С	Α	S	U	С	С	υ	L	E	Ν	т	н	υ	D	D
٧	D	Е	Α	D	н	Е	Α	D	S	С	F	W	т	F	L
1	Е	Е	S	Е	R	0	٧	А	С	0	L	0	R	S	R
С	L	۷	н	G	В	Е	W	S	W	0	в	S	н	Е	E
Е	Ρ	Е	0	х	Ν	w	0	R	G	R	Е	۷	0	1	1
С	н	R	Y	S	Α	Ν	т	н	Е	М	υ	М	D	0	L
Α	1	G	L	А	D	T.	0	L	υ	S	F	0	0	Α	A
L	Ν	R	Ρ	R	1	М	R	0	S	Е	Μ	W	D	S	P
Е	1	Е	G	L	1	S	1	R	х	F	1	R	Е	R	S
Ν	υ	Е	0	Ρ	R	0	Ρ	Α	G	А	т	Е	Ν	Y	E
D	М	Ν	R	R	Ζ	х	Α	В	S	Α	Е	0	D	В	E
υ	J	υ	1	s	G	0	Α	0	L	Ν	S	υ	R	J	N
L	υ	R	D	Q	W	Α	Ν	Ν	Е	Е	0	Q	0	J	D
А	F	к	Е	к	С	D	Ν	S	S	н	Е	В	Ν	F	Ç
н	Y	в	R	1	D	T.	Е	1	1	D	Е	G	R	E	ι
Е	۷	0	G	S	н	т	Ν	1	С	А	Y	н	J	S	E
PROPAGATE EVERGREEN BONSAI SQUASH CULINARY						HYBRID ORGANIC DEADHEAD OVERGROWN HYACINTH5					ne.S				

WELCOME TO 2020!

JANUARY 16

7.30 pm: Annual General Meeting

<u>7.50 pm</u>: <u>SPEAKER</u>: Baxter Topham-Pitt, Temperate Gardens, Eganville


TOPIC: A Gardening Trivia Night

Baxter is back by popular demand! Come and show off your knowledge of plant and gardening trivia. Prizes for the best team! Come and show off your knowledge - or your good sense of humour. An especially fun evening with friends in gardening. Prizes for the winning team!



EXHIBITS:

CLASS IPotted herb – one pot, any variety, namedCLASS 2Houseplant – grown for flowers or foliage, named if possibleCLASS 3Christmas Cactus in bloom – one potCLASS 4"Shades of Green" - a design using just foliageCLASS 5Homemade pickles – any kind, will be opened for a tasteCLASS 6Photo: "Frosty" - crystal patterns on a windowJUNIORSnow Man - made and decorated with any material



River Road, Winter 2019 by Peter Dolan

FEBRUARY 20

SPEAKER: Dan Strickland

TOPIC: The Triumph and Downfall of the Canada Jay

Dan Strickland, retired Chief Park Naturalist of Algonquin Park has been studying Canada Jays for more than 50 years. Join us to learn why this iconic bird of the north woods doesn't have to migrate and how it can get away with successfully nesting and raising its young in late winter. Learn also how climate change now threatens the survival of Canada Jays in Algonquin Park.



House Plant Exchange:

Tonight is also House Plant Exchange, 7:00-7:30 pm! Just like our fall Seed Exchange, tonight you can bring what you like and take away what you want. It's not necessary to bring a plant in order to take a plant, "Take me, I'm yours!". Please ensure they're healthy, and transport them within a covered container or bag to protect from the cold. You *must* agree to take back any of your plants not picked up by others.

EXHIBITS:

CLASS I	African Violet in bloom – one pot, one species, single crown, any of our Club colours: purple, white, green
CLASS 2	Aloe Vera – one pot
CLASS 3	"Buds Up" - a branch with new growths from garden/nature, in water, named if possible
CLASS 4	''30th Anniversary'' - a design celebrating our anniversary
CLASS 5	Photo: ''Happy Birthday'' - a flower/vegetable of our Club colours: purple, white, green
JUNIOR	Heart Creation – using only heart shapes of any material

Q:What do you get if you divide the circumference of a pumpkin with its diameter?



Winter veg from the garden of Eden Guidroz

A: Pumpkin Pi

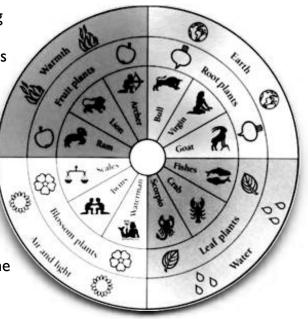


MARCH 19

SPEAKER: Dr. Sandy Musclow

<u>TOPIC</u>: Bio Dynamic Farming and Good Composting

Biodynamic farming is similar to organic farming but goes beyond to include the consideration of health-giving forces into the farm. This is a way to heal the earth and to provide human beings, animals and plants with a more harmonious and healthful way of existence. Widely used in Europe since the 1920s it is gaining in popularity in North America in winemaking practices where the improvement of the terroir improves the taste and experience of the wines. Dr Musclow will introduce the basics, working with the planting calendars, compost pit preparation, and the philosophy of the preparations.



Date TBA, <u>Seedy Saturday</u>: @ The Old Community Center, Maynooth.

March 8, <u>Seedy Sunday</u>: @ Rankin Culture & Recreation Centre Want to help out with this event? Contact Tricia Darley at: <u>darleytricia@gmail.com</u>

March 13-22, <u>Canada Blooms: The Flower and Garden Festival</u>, Enerccare Centre, 100 Princess Boulevard, Toronto.

For details, see: https://canadablooms.com/



March 31 is the deadline for the <u>OHA District 2 Photo Competition</u>. For details, go to <u>gardenontario.org/district-listing/entry/39/</u> and click on "2020_D2_PhotoCompetition.PDF

EXHIBITS:

- CLASS I Cyclamen in bloom one pot, any colour
- CLASS 2 Shamrock in a pot
- CLASS 3 Homemade preserve named, will be opened for a taste
- CLASS 4 "Heavenly Greens" a design using only green materials
- CLASS 5 Photo: "Green Land" your interpretation
- JUNIOR Shamrock made with heart-shaped paper

<u>UPCOMING REMINDERS FOR NEXT MONTH</u>: D2 AGM will be held on April 18 at the Johnny Leroux Arena, 10 Warner-Colpitts Ln, Stittsville.

APRIL 16

SPEAKER: Leora Berman

TOPIC: The Land Between

As the co-founder of this national charity, Leora has many years of experience in the stewardship of the remaining wilderness in southern Ontario. She will explain why protecting our local area is vital to the continuation of a uniquely diverse environment.



EXHIBITS:

CLASS I	Flowering	Branch –	forced	for bloom,	maximum	length	24", any	/ colour
		Brownen				- Grigeri	,	,

- CLASS 2 Sprouts any sprouted legumes / grains (e.g. flax, lentils, buckwheat etc.)
- CLASS 3 Succulent one pot, named
- CLASS 4 Spring bloomers any three flowers, can be forced ones, named
- CLASS 5 A piece of homemade carrot cake, will be served for a taste
- CLASS 6 "Easter Star" a design in an egg cup
- CLASS 7 Photo: "Early Riser" first flower(s) in a garden, can be from last year
- **JUNIOR** Any home-grown seedling(s), named

April 18 District 2 Annual General Meeting

OHA District 2 Annual General Meeting will be held on April 18 at the Johnny Leroux Arena, 10 Warner-Colpitts Lane, Stittsville.



Inez Boehme Tea Volunteers



Why did the bee have sticky hair? He used a honey comb.

<u>UPCOMING REMINDERS FOR NEXT MONTH</u>: Plant Sale at the Combermere Craft Cabin, at 8.00 am, May 23rd.

MAY 21 <u>SPEAKER:</u> Terry Newcombe

TOPIC: Farms and Flora of Costa Rica Last winter our own Terry Newcombe worked on three one-month farm stays in Costa Rica: north-west coast, central valley, and south-east coast. Join us to see how varied the farming and the flowers are in those three different climates. Includes the famous video clip of Terry demonstrating the wrong way to cut down bananas with a machete!



EXHIBITS:

CLASS I	"Club Colours" - 3 stems of any flowers in
	purple, white and/or green in a vase
CLASS 2	Tulip – I stem with foliage attached, any colour
CLASS 3	Any other spring bulbs/corms/tubers in bloom -3
	stems, named
CLASS 4	Primrose (Primula) – 3 stems, any colours
CLASS 5	Seedling(s) – one pot, named
CLASS 6	''Mom & a Kid'' - a Satellite design*
CLASS 7	Photo: "Our Province's Pride'' - Trillium(s) in bloom
JUNIOR	"Bug(s)" - creature(s) made of plant material (lady
	bugs, beetles, dragon flies etc.)
	*Satellite - A design with a main unit and a smaller uni
	of the same colour, form and/or texture that do not
	touch but have a connective line between the units
	that becomes a vital part of the rhythmic pattern of
	the design.



Ritsuko Honda, Winter Decorations, 2019 Decorations were raffled for \$255!

Get your seedlings off to a good start with their very own little greenhouse! The bottom 3/4 part of a plastic soda bottle makes for the perfect little dome to cover your little pots with. This would be a fun project to get the kids involved with.

May 23: Plant Sale at the Combermere Craft Cabin, at 8.00 am. Come early! <u>UPCOMING REMINDERS FOR NEXT MONTH</u>: June Bus Tour, details to be announced.

JUNE 18

6:30 pm: Strawberry Social !

7:30 pm: SPEAKER: Brian Gray

TOPIC: Wild Turkeys in the Area

Local cottager and former wildlife biologist Brian Gray will join us to talk about wild turkeys in the area. In the past decade or so, these large game birds have appeared in the area and seem to be here to stay. How did they get here and what is their future? Brian will join us to share information on their ecology and life history.

June Bus Tour! Details to be announced.



EXHIBITS:

CLASS I	Asparagus – three stalks	
CLASS 2	Rhubarb – three stalks, pulled (not cut) with leaves trimmed to 2'' fan shape	
CLASS 3	Hosta – 3 leaves, one kind, named if possible	
CLASS 4	Shrub rose – any colour, I bloom or spray, named if possible	
CLASS 5	Miniature rose – any colour, one spray, named if possible	
CLASS 6	Perfect rose – floating in a bowl of water, without foliage	
CLASS 7	Peony – any colour, one bloom	
CLASS 8	Iris – Bearded, any colour, one stalk	
CLASS 9	Iris – Beardless (Siberian/Japanese) or Bulbous (English/Spanish/Dutch), any	
	colour, one stalk	
CLASS 10	Lupines – 2 spikes, same colour	
CLASS I I	A Salad Bowl – a small container with homegrown salad greens, may include	
	sprouts and edible weeds	
CLASS 12	''Just Stick in Together'' - a Pot-et-Fleur design*	
CLASS 13	Photo:''Be Patient!'' - a garden that has just been planted	
UNIOR	Pansies or violets – stems with foliages attached in water of a small container	
	*Pot-et-Fleur: A combination of growing plants (foliage and/or flowering), in or out o	
	pots, packed lightly with soil and/or other moisture-retaining material, plus cut flowe	ers
	in tubes of water, floral foam or other material, assembled in one container. Moss,	
	decorative wood and rock may be included. No cut foliage is permitted; cut flowerir	١g
	and/or fruited branches may be used.	

UPCOMING REMINDERS FOR NEXT MONTH:

Entries for Photo Competition must be submitted by July 16, the day of the Garden BBQ.

Check the Rules on page 21

JULY 16

ANNUAL GARDEN BBQ and AUCTION:

Location to be announced.

Bring:

- donations for the auction
- meat etc. for barbecuing
- a potluck dish to share
- your choice of drinks and utensils
- a lawn chair!
- your entries for the Photo Competition!



Our illustrious garden auctioneer, Rudy!

July 12 is our Garden Tour

Tour Books will be \$5.00 available at:

- Old School Cafe, Laundry and Greenhouses, Combermere
- Gift It Gray, Barry's Bay
- Grandma's Pantry, Killaloe



Inviting bench setting from Jim and Alice Anderson's garden on the 2019 Garden Tour

July 17-19 Ontario Horticultural Association Convention

The annual convention will take place in London, Ontario and will be hosted by District 10.

UPCOMING REMINDERS FOR NEXT MONTH:

August 22 Flower and Vegetable Show at the Royal Canadian Legion Hall.

Check the rules on page 21 Review the classes on pages 22 to 27 Plan your entries now!



AUGUST 20

SPEAKER: Kathleen Hubert:, Hubert's Springhill Nursery, Petawawa

TOPIC: Perennials: Different Varieties and Splitting



Kathleen has been in business for over 35 years and has an extensive knowledge of perennials. The nursery has over two thousand varieties of perennials. Kathleen will be speaking about different varieties, splitting, winter care for perennials. Also a short discussion on planting bulbs for the winter.

AUGUST 22: FLOWER & VEGETABLE SHOW

- At the Royal Canadian Legion (Hwy 62 & Stafford St.)
- Free to enter competition with membership
- Entry tags are available at the door and at the August meeting
- Entry Rules on p. 21, Entry Classes on pp. 22-27
- Placement: Aug. 17, 8-10 am. (Doors close at 10 am for judging)
- Please bring in your exhibits early to save rushing
- Public Viewing: I-3pm
- Removal: 3-3:30pm (Not before 3pm)

Design by Ritsuko Honda, 2019

Inez Boehme Dessert Tea 1.00 to 3.00 pm: Money from the tea goes towards the Inez Boehme Bursary Fund. In 2019, \$500 was awarded to Bugatti Brohart of MVDHS towards his university costs to pursue a career in helping the environment and the world! Congratulations!

Congratulations to the Winners from the 2019 MVHS Flower and Vegetable Show

2019 BEST IN CLASS WINNERS

ANNUALS: Shirley Yantha PERENNIALS: Sharon Mahussier GLADIOLUS: Phyllis Liebregts ROSES: Rose Yantha POTTED PLANTS: Viola Cybulskie VEGETABLES: Chris Van Hoof (Broccoli) DECORATIVE & DESIGN: Wendy Zakrzewski

2019 PEOPLE'S CHOICE WINNERS

DESIGN: Darren Mahussier PHOTO FOR COVER: Kim Hanewich

SEPTEMBER 17 ANNUAL PLANT AUCTION AUCTIONEER:

Back by popular demand, Miko Czerny and his highly anonymous guest assistant will be conducting our plant auction this year. Bring your plant donations and, of course, some \$\$ to buy some new stock!



EXHIBITS:

- CLASS I Calendula 3 blooms, any colour
- CLASS 2 Sedum/Stonecrop 3 stems, named if possible
- CLASS 3 Chrysanthemum 3 stems/sprays, any colour, owned for over three months
- CLASS 4 Medicinal plant/herb 3 stems/leaves, named, state what it is for
- CLASS 5 Any rose in bloom one bloom or spray
- CLASS 6 Any flower three stems or sprays
- CLASS 7 Any fruits appropriate samples
- CLASS 8 Tomatoes any variety, three specimens
- CLASS 9 Autumn Leaves'' a design using fall colour foliages
- CLASS 10 Photo: "Shrub in Bloom" a flowering shrub
- JUNIOR Applicious!" Create an apple creature



O'Manique Trail Adopt-a-Bed, Julie Zurakowski

UPCOMING REMINDERS FOR NEXT MONTH:

October 15 is Seed Exchange Day 7.00- 7.30. Arrive on time, avoid disappointment!

OCTOBER 15 Seed Exchange 7.00 - 7.30 pm

Please bring your seeds to share, ideally in small labeled packets.

7.30 pm SPEAKER: Cassandra Robillard

TOPIC: The Secret World of Mosses

Cassandra Robillard, a member of the Quebec Bryological Society and technical assistant at the Canadian Museum of Nature, will give an introductory talk on the secret world of mosses. She will introduce what mosses are, their wide variety of forms and lifestyles, and also discuss interactions between mosses and other plants and animals, and their effects on ecosystems. Moss samples will be available to view up-close, and there will be lots of time for questions and discussion.



Member Exhibitor Awards Night

Celebrate the exhibition achievements of our members.

EXHIBITS:

CLASS I CLASS 2 CLASS 3	Winter squash, named Fall asters – three sprays Collection of foliage – 3 varieties, 1 stem each, named (evergreen may be included)
CLASS 4	Any Vegetable – appropriate sample (1 citron, 3 potatoes, 5 carrots etc.)
CLASS 5	"Survivors" – any perennial(s) that have survived frosts; 1 sample of each, named
CLASS 6	Promise of a New Life" - a design using seed pods/heads from a garden/nature
CLASS 7	Photo: "Winter Coat" - frosty morning
JUNIOR	Scavenger Hunt" - an item you have found in the forest; tell us what it is

"Autumn is a second spring when every leaf is a flower." Albert Camus

UPCOMING REMINDERS FOR NEXT MONTH:

November 14 is Potluck Dinner night! Starts 6.00 pm, followed by elections at 7.00 pm and a presentation on crafting winter decorations at 7.20 pm, don't miss this night! Please bring a donation for the Food Bank. *Thank you*!

NOVEMBER 19

No exhibits this month!

<u>6:00 pm</u>: POT LUCK DINNER

<u>7:00 pm:</u> ELECTIONS

<u>7:20 pm:</u> SPEAKER: Pamela Menichol of Church St Flowers, Barry's Bay

TOPIC: Winter Decorations

Pam has been a florist for 35 years. Her family is from Combermere. She has a store in Pembroke, Chahna Fai and Church St Flowers, as well as a store in Barry's Bay, Church St Flowers. Pam will be creating five arrangements. The Gardening Club will be raffling these Christmas pieces after the presentation. All proceeds will be donated to the Madawaska Valley Foodbank.



Pleased bring a donation for the Foodbank. *Thank you!*



UPCOMING REMINDERS FOR 2021:

The next meeting will be held on January 21, 2021. Nola Leroux, Photographer Extodinaire!

EXHIBITS FOR JANUARY 21, 2021:

- Class I Potted herb one pot, any species, one/more species, named
- Class 2 Begonia one pot, any cultivar grown for flowers/foliage
- Class 3 Geranium/Pelargonium in bloom one pot, overwintered or rooted, any cultivar
- Class 4 "Indoor Garden" a Dish Garden*
- Class 5 Photo: "Cold Snap" depicting winter

Junior Snow Man - made and decorated with any material *Dish Garden: A number of horticultural compatible plants growing in a shallow, open, portable container and usually included as a class in the Special Exhibits Division.

Next year, please consider joining the Club Executive. Contact Ritsuko Honda, Eden Guidroz or Sharon Mahussier for more information.

RULES FOR EXHIBITORS IN OUR FLOWER & VEGETABLE SHOW AND MONTHLY EXHIBITS:

- I. Only current members of our society are eligible in our competitions.
- 2. Points will be awarded for placing in show classes and monthly competitions:

Ist place = 3 points, 2nd place = 2 points, 3rd place = 1 point Participation points will be awarded also; 1 point per entry. Prizes will be awarded based on total points gained.

- 3. All exhibits must be the property of, and grown by the exhibitor unless otherwise specified, eg.wildflowers. The design class is excluded. Design categories may use plant materials which have not been home-grown.
- 4. An exhibitor may only make one entry in any one class.
- 5. Potted plants must be in the possession of the exhibitor for at least 3 months.
- 6. All exhibits must be in place by the specified time for the show and remain in place until the end of the show
- 7. Only officials are allowed in the hall during judging at our annual show.
- 8. All exhibits will be judged in accordance with Ontario Judging and Exhibiting Standards for Floral Design and Horticulture, 2019 Edition. A copy is available at our meetings.
- 9. The society will not be responsible for any loss or damage.

Rules For Photographic Competitions

- I. All entrants must hold a current membership in our society.
- 2. Each entry must be taken by the member entering the photo.
- Entries must be photographs 4" x 6" or 5" x 7" and mounted on a copy paper or very light weight card stock. A border around a picture is no more than 1/2".
- 4. Please place your name and membership number on the back and the class and the name of the species (if available) on the front.
- 5. Only one entry per member per class.

Judging Scale For Photos

Horticultural Value	40%
Photographic Value	40%
General Appearance And Impact	20%



Gardeners know the best dirt.



FLOWER AND VEGETABLE SHOW COMPETITION CLASSES

For all Classes listed, please check Ontario Judging and Exhibiting Standards for Floral Design and Horticulture, 2019 Edition. Remember to name the plant/cultivar if possible.

Section A: Annuals

(When there is more than one bloom/spray, they can be different colours.)

I. *Aster - Single/Double 3 Stems
2. Calendula 3 Blooms
 *Centaurea- Cornflowers/Bachelor's Buttons 3 Stems
4. *Cleome I Stem
5. Cosmos 3 Stems
6. *Dahlia- Decorative (Over 4" Diameter) I Stem
 Dahlia- Decorative (Up To 4" Diameter) I Stem
8. *Dahlia- Cactus (Over 4'') I Stem
9. *Dahlia- Cactus (Up To 4") I Stem
10. *Dahlia- Any Other I Stem
11. Geranium - Pelargonium/Garden Geranium I Stem
12. Larkspur- Annual Delphinium I Spike
13. *Lavatera 3 Sprays
14. *Limonium- Statice 3 Stems
15. Marigold- Double (0Ver 3") 3 Stems
16. Marigold- Double (Under 3")3 Stems
17. Marigold- Single 3 Stems

Best Annual In Show (Classes 1-33)

Section B: Gladiolus

34. *Large – Over 3.5" (Any Solid Colour)

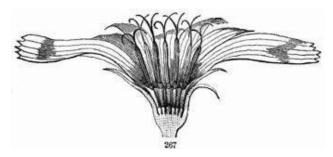
Spike

35. Large – Over 3.5" (Multi-Colour, Or Bi-Colour)

Spike

Best Gladiolus In Show (Classes 34-35)

18. Nasturtium 3 Stems
19. Pansy / Viola 3 Blooms
20. Petunia- Double 2 Sprays
21. Petunia- Single 2 Sprays
2 Sprays 22. *Phlox- Annual 3 Stems
23. *Salvia 3 Spikes
24. *Snapdragon 2 Spikes
25. Sunflower I Bloom
26. *Sunflower- Largest Head (Diameter) I Bloom
27. *Sweet Pea 3 Sprays
3 Sprays 28. Zinnia- Up To 2 " 3 Blooms
3 Blooms 29. Zinnia- 2" To 4" 3 Blooms
3 Blooms 30. *Zinnia- Over 4" 3 Blooms
 Foliage Annual (Ie.Dusty Miller, Coleus) 3 Stems
32. Any Other Annual Not Listed 3 Appropriate Samples
 Collection Of 3 Annuals, 1 Stem Each, May Include Classes 1-32, Must Be In 1 Container.



*Classes with no entries last year

Section C: Perennials

36. Achilea - Yarrow
3 Stems
37. *Asclepias - Butterfly Weed
l Stem
38. Clematis (No Foliage Required)
2 Blooms (Can Be Floating)
39. Coreopsis
3 Stem <u>s</u>
40. *Delphinium
l Spike
41. Echinacea - Coneflower
3 Stems
42. Eryngium - Sea Holly
l Spray
43. Helenium
l Spray
44. Hemerocallis - Daylily, Single
I Scape
45. Hemerocallis - Daylily, Double
I Scape
46. Hosta, Green Leaf
l Leaf
47. Hosta, Blue Leaf
I Leaf
48. Hosta, Multi-Coloured Leaf
l Leaf
49. Hosta, Biggest Leaf (Any Cultivar)
l Leaf

Best Perennial in Show (Classes 36 - 64)

Section D: Roses



65. *Floribunda I Spray	OM C
66. *Grandiflora I Spray	
67.*Hybrid Tea I Bloom Or Spray	
68. Miniature I Bloom Or Spray Best Rose in Show (Classes 65 - 72)	

50. Hosta, Smallest Leaf (Dwarf Variety Only) I Leaf
51. Hosta, Worst Slug Damage (Any Cultivar) I Leaf
52. Liatris - Blazing Star/Gay Feather 2 Stems
53. Lily,Oriental
54. Lily, Other Variety
I Stem 55. Monarda - Bee Balm
3 Stems (Same Colour) 56. Phlox
2 Stems 57. Rudbeckia (Gloriosa Daisy) 3 Stems
58. *Scabiosa (Pincushion Flower)
3 Stems (Same Colour) 59. Shasta Daisy 3 Stems
60. Ornamental Grass I Cultivar, 3 Stems
61. Collection Of Foliage, 5 Kinds In Water, Named, (Evergreen May Be Included), 1 Stem Each
62. Flowering Shrub I Branch Or Stem
63.Any Other Perennial (Must Be Named) Appropriate Sample
64. *Mystery Perennial (Name Not Known) Appropriate Sample

69. *Explorer (le. Champlain, John Cabot)
I Bloom /Spray
70. Shrub, Rugosa, Old Garden Rose
I Bloom /Spray
71.*David Austin
I Bloom / Spray
72. *Fragrant
I Bloom / Spray

Section E: Potted Plants (One Plant Per Pot, Otherwise Stated)

73. African Violet – Single, Single Crown
74. *African Violet – Double, Single Crown
75. *Begonia, Fibrous Rooted – In Bloom, Can Be More
Than One Plant
* Classes with no entries last year

76. Begonia, Tuberous – In Bloom, Can Be More Than
One Plant
77. Cactus

Section E (Cont'd): Potted Plants (One Plant Per Pot, Otherwise Stated)

78. Succulent, Other Than A Cactus
79. Foliage Plant (Named)
80. Fuchsia – Can Be More Than One Plant
81. Geranium – Pelargonium/Garden Geranium, In Bloom
82. Hanging Plant – Flower/Foliage/Fruit/Vegetable, Not Listed (Named)
83. Herb Garden – At Least 3 Different Herbs

Best Potted Plant In Show (Classes 73-89)

Section F: Vegetables

90. Beans, Pole
5 Specimens
91. Beans, Green
5 Specimens
92. *Beans, Wax
5 Specimens
93. Beans, Scarlet Runner
5 Specimens
94. Beans, Any Other Type
5 Specimens
95. Beets, Globe Shaped
3 Specimens
96. Beets, Cylindrical
3 Specimens
97. Broccoli
l Head
98. Cabbage, Green
l Head
99. *Cabbage, Red
l Head
100. Carrots, Over 5"
3 Roots
101. Carrots, Under 5"
3 Roots
102. *Cauliflower
l Head
103. *Citron
I Specimen
104. *Corn
2 Specimens, Any Colour, $\frac{1}{3}$ Peeled From Tip To End
105. Cucumber, Slicing (Over 6")
3 Specimens

84. *Orchid – Paphiopedilum/Phragmipedium/Slipper
Orchid
85. Orchid – Phalaenopsis/Moth Orchid
86. *Orchid – Any Other
87.Any Other House Plant – In Bloom
88.Vegetable(S) Grown In A Pot (Named)
89. Collection Of At Least 3 Plants Potted Together (Named)



* Classes with no entries last year

Section F (Cont'd): Vegetables

122Potatoes, Any Other Colour 3 Specimens
123. *Pumpkin, Small Pie Variety I Specimen
I 24. Pumpkin, Smallest (Must Be Orange) I Specimen
125. *Squash, Summer
I Specimen
126. Squash, Winter Keeping
I Specimen
127. *Zucchini, Under 8"
2 Specimens
128. Zucchini, Longest
l Specimen
129.Tomato, Globe Shaped, Red
3 Specimens
130.Tomato, Globe Shaped, Green
3 Specimens
131. *Tomato, Globe Shaped, Any Other Colour
3 Specimens

Best Vegetable(S) In Show From Classes 90-138.

<u>Herbs</u>

141. Collection Of Culinary Herbs, 5 Kinds In Water, I Stem Each, Labelled, In Separate Containers If Desired 142. Collection Of Tea Herbs, 5 Kinds In Water, 1 Stem Each, Labelled, In Separate Containers If Desired

<u>Fruits</u>

145. Apples, Eating (Variety Named If Possible)
2 Specimens
146. *Apples, Cooking (Variety Named If Possible)
2 Specimens
147. Blueberries (Variety Named If Possible)
5 Berries
148. Crab Apples (Variety Named If Possible)
3 Specimens

132. Tomato, Small I.E. Cherry, Grape, Plum
l Truss (Must Have $\frac{1}{3}$ Coloured)
133. Tomato, Plum Type 3 Specimens
134.Tomato, Largest (Any Colour) I Specimen
135.Any Other Vegetable Not Mentioned Appropriate Sample
136. *Vegetable Caricature (Must Have A Name)
137.Abnormal Vegetable (Creation Of Mother Nature) I Specimen
138. Collection Of At Least 4 Different Vegetables In An Attractive Display, Not To Exceed 24" X 24", List Of Vegetables To Be Provided With Display.
139. Preserve- Any Jam/Pickles/Preserve, Labelled (Will Be Opened For Taste)
140. Scarecrow (Suitable For Garden Patch)

I Entry





143. Dill, Largest Head	
l Head	
144. Mint (Variety Named)	
3 Stalks	

149. Muskmelon / Cantaloupe I Specimen
150. Grapes (Variety Named If Possible) I Cluster
151. Raspberries (Variety Named If Possible) 5 Berries
I 52.Any Other Fruit Appropriate Sample



. . .

* Classes with no entries last year

<u>Section G: Decorative & Design</u> (All designs should be less than 24" wide and should not include soil except in a Pot-et-Fleur design. Accesories may be used in a subordinate manner.)

Theme: "Celebrating Our 30 Years"

153. "Tea-Riffic Garden"	A design in a teapot
154. "Birthday Cake"	A Pavé* design
155. "Hand in Hand"	A Satellite** design
156. "Rock 'n Log"	A Table Centrepiece design incorporating woodland materials (any flowers, foliage, roots, branches, lichen, fungi etc. but soil)
I 57. "Party Time"	A Pot-et-Fleur*** design
158."A Cycle of Life"	A design incorporating seed heads and fruits
159. "Fireworks"	Your interpretation
160. "Our Valley Beauty"	A Wayside**** design (or "Ditch flower" design!!)

Best Design In Show From Class 153 - 160: Selected By Judge

161. People's Choice

"Happy Anniversary" A flower bouquet in a vase, tied or untied, using our Club colours: purple white and green.

*Pavé: In floral design, pavé is a technique of placing groups of plant material that have been cut short, close together to form undulating mounds of colours, textures, shapes and sizes. Any plant material, e.g., flowers, foliage, cut stems, fruits, vegetables, moss, etc., may be used. In jewelry making pavé is a term that refers to setting stones so close together that no metal shows. **Satellite: A design with a main unit and a smaller unit of the same colour, form and/or texture that do not touch but have a connective line between the units that becomes a vital part of the rhythmic pattern of the design.

***Pot-et-Fleur: A combination of growing plants (foliage and/or flowering), in or out of pots, packed lightly with soil and/or other moisture-retaining material, plus cut flowers in tubes of water, floral foam or other material, assembled in one container. Moss, decorative wood and rock may be included. No cut foliage is permitted; cut flowering and/or fruited branches may be used.

**** Wayside: A design composed of common and plentiful flowers, foliage, fungi and/or weeds such as bulrushes, ox-eyed daisy, Queen Anne's Lace, goldenrod, etc. Plant species listed as endangered, threatened, of special concern or invasive should not be used. See Endangered Species and Invasive Plants for further details and sources of current lists of these plants. (from Ontario Judging and Exhibiting Standards for Floral Design and Horticulture, 2019 Edition)

Section H: Photo Section

Photos to be handed in by July 16 BBQ, don't forget to include nature (plant/tree/flower/foliage etc.) in your photo.

162."Great Job!"	A shot of/in one of our Adopt-a-Bed Gardens
I63."My Queen"	A close-up of your favourite flower
164."Hands and Knees"	A hardworking gardener(s) or tool(s) in the garden
165."Doesn't Bug Me At All"	Any insect(s) in the garden
166."Therapeutic Spot"	A flower garden
167."Fantastic Feast"	Harvest or to be harvested from a garden
168. "Forest Treasure	A discovery in a forest; mushroom(s); fungi, rock, moss tree etc.
There will be a people's choice ballo next yearbook.	ot box for classes 162-168. The winning picture will appear on the cover of our

* Classes with no entries last year



Section I: Children's Section Flowers (in a vase) & Vegetables (You must have grown these.)

3 sprays (3 stems with flowers and foliage attached)
3 stems
l bloom
3 stems
3 stems
2 specimens, same cultivar, similar size
3 specimens, same cultivar, similar size
I specimen

Decorative & Design (You can get materials from any source: family's or friend's garden, stores, or nature)

177. *"A Bouquet for Mother"	A variety of flowers, cut, in a vase
178. *"Beauty in Nature"	A collection of wild flowers, weeds and seed heads found in nature
179. *"Summer Fun"	A unique flower arrangement in any type of container, in any size.
	Use your imagination.
180. *"Funniest Animal"	Made entirely of veggies!!
181.*"Painted Rock"	Any size, any subject, using suitable paint
182. *"Best Art Project"	Using any natural material, such as cones, twigs, bark, seeds, leaves, rocks, moss, etc.

* Classes with no entries last year

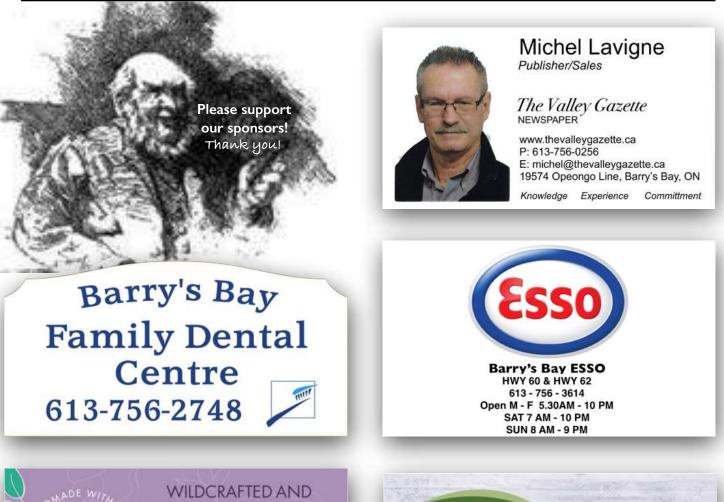




Ritsuko Honda preparing plants for Adopt-a-Beds

Wild Rescue Remedies:

Plantain leaves for bug bites, burns, cuts. Jewel Weed leaves for poison ivy rash.





HOMEGROWN

Shop online, at the Sigrid Naturals Boutique in Wilno, or at select stores

30 Burchat Street, Wilno 613-756-7890 sigrid@sigridnaturals.com sigridnaturals.com






Greg Kelly, President

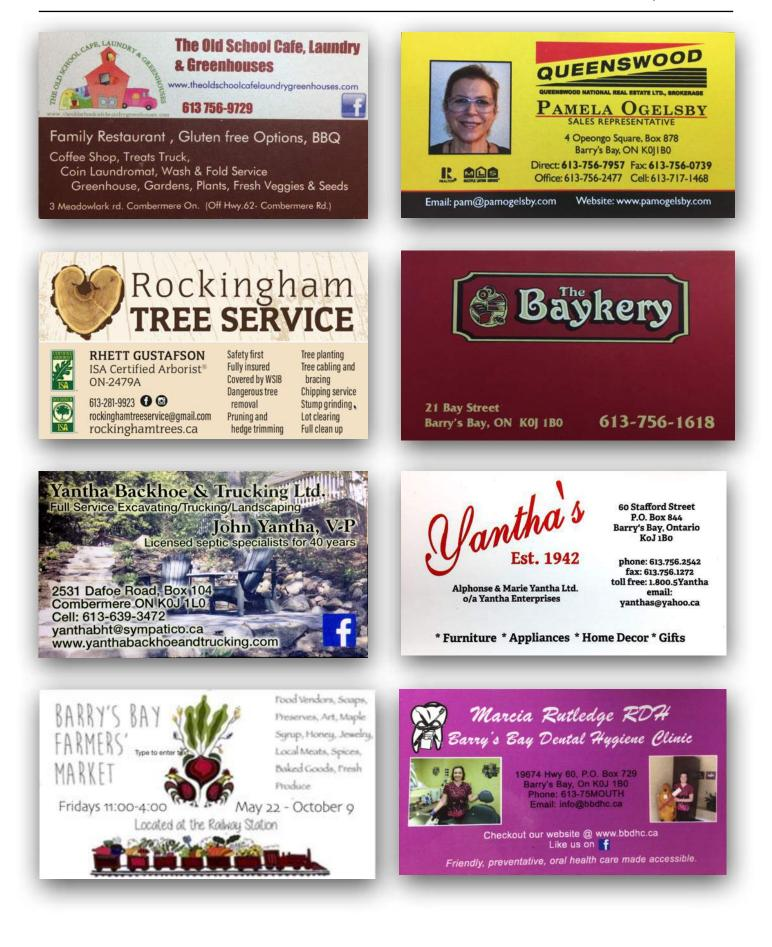
27 Bay St. PO Box 496 Barry's Bay ON K0J 1B0 www.gregkelly.ca

Phone 613-756-0066 Fax 613-756-0042 gkelly@gregkelly.ca















VOLUNTEER HOURS FOR 2020 Madawaska Valley Gardening Club

Member's Name:_

The Ontario Horticultural Association is asking the help of all Horticultural Societies to compile records of the hours spent by members in community volunteer work. This information will be helpful when requesting sponsorship from businesses, with grant applications from organizations such as the Trillium Foundation, and increasing the membership of our society. The volunteer hours will be kept on record. Please fill out the form below and pass to the Secretary by the November meeting.

Guidelines for Volunteer Hours

- 1. Community Planting planning, planting, preparation and maintenance of community gardens such as Adopt-A-Bed Projects.
- 2. Flower Shows, Garden Tour planning and preparation for these events. Do not include time attending or viewing gardens.
- 3. Community Events working at plant sales, local fairs, community outreach programs, Communities in Bloom, etc.
- 4. Youth Activities talking to schools, youth groups within societies, etc.
- 5. Special events workshops, seminars, courses, District AGM, OHA convention hosting, etc.
- 6. Yearbook, Newsletter, website planning, developing and maintaining.
- 7. Executive meetings attending executive meetings. Include set-up and planning of regular meetings (not time during regular meetings).
- 8. Executive members President, V.P., Secretary, Treasurer, Social Convener, etc.
- 9. Other breakdown of other activities not covered above (fundraising, Trivia Night, etc.)

Activity	Dec	Jan	Feb	Mar	Apr	May	Jun	Jul	Aug	Sep	Oct	Nov	Total
I. Community Planting													
2. Flower Show, Garden Tour													
3. Community Events													
4. Youth Activities													
5. Special Events													
6. Yearbook, Newsletter, Web													
7. Executive Meetings													
8. Executive Members													
9. Others (Please specify)													
Total Hours													

Our Adopt-A-Beds Projects

Bed/Planter Location	Size	Team Leaders
O'Manique Trail (raised bed near dock)	M-L	Julie Zurakowski
O'Manique Trail (raised bed mid trail)	M-L	Julie Zurakowski
O'Manique Trail (under sign)	S	Julie Zurakowski
Stone Artifact Bed (front of artifact)	L	Julie Zurakowski
O'Manique Walkway Sign (at bench)	S	Julie Zurakowski
O'Manique Silver Maple Bed	M-L	Julie Zurakowski
Beds at Library	M-L	Don Webb
Barry'sBay Post Office	L	Sharon Mahussier
Hospital Beds	L	Peter Dolan/Jeneene Brunton
Vertical Log Planters (5)	L	Ritsuko Honda
Senior's Center	М	Faith Archer / Eden Guidroz
** Combermere Beach	М	Don/Ann Isbister
** Combermere Boat Launch	Μ	Bernice Boehme
** Combermere Bridge boxes	L	Colina Taylor
** Combermere Craft Cabin	Μ	Colina Taylor
Water Tower Park Area	L	Anna Dolan/Jeff Moynahan
Round-about Horizontal Logs	M-L	Don Webb / Sandy Kingsmith
Lion's Arch Flower Bed	M-L	Rose Yantha
Rotating Sign at PY Centre	M-L	Rose Yantha
Downtown MAD Parkette	L	Sharon Mahussier/Ritsuko Honda
Stone Fireplaces as Flower Planters (4)	M-L	Don Webb/Connie Colton
Legion Hall Cenotaph Area	Μ	Gwynne Foster

Be proud of the involvement of your MVHS. You can see at how much we care about our community by our gardens. If you walk by and see a weed, pluck it, deadhead when needed! If you have some time and would like to help, call the team lead. Help shape our community, you can make a difference.







2020 at a Glance

JANUARY 16: AGM

<u>7.30 pm:</u> AGM <u>7.50 pm SPEAKER</u>: Baxter Topham-Pitt, Temperate Gardens, Eganville <u>TOPIC</u>: A Gardening Trivia Night

FEBRUARY 20

7.00 - 7.30 pm: House Plant Exchange 7.30 pm SPEAKER: Dan Strickland TOPIC: The Triumph and Downfall of the Canada Jay

MARCH 19

<u>SPEAKER</u>: Dr. Sandy Musclow <u>TOPIC</u>: Bio Dynamic Farming and Good Composting

APRIL 16

<u>SPEAKER</u>: Leora Berman <u>TOPIC</u>: The Land Between

MAY 21

<u>SPEAKER:</u> Terry Newcombe <u>TOPIC</u>: Farms and Flora of Costa Rica

MAY23: COMBERMERE PLANT SALE

JUNE 18

6:30 pm: Strawberry Social ! 7:30 pm: SPEAKER: Brian Gray TOPIC: Wild Turkeys in the Area

JULY 12: GARDEN TOUR

JULY 16: ANNUAL GARDEN BBQ and AUCTION

AUGUST 20

<u>SPEAKER</u>: Kathleen Hubert:, Hubert's Springhill Nursery, Petawawa <u>TOPIC:</u> Perennials: Different Variety's and Splitting

AUGUST 22: FLOWER & VEGETABLE SHOW

SEPTEMBER 17: ANNUAL PLANT AUCTION

OCTOBER 15

7.00 - 7.30 pm: Seed Exchange 7.30 pm: SPEAKER: Cassandra Robillard TOPIC: The Secret World of Mosses

NOVEMBER 19 No exhibits this month! <u>6:00 pm</u>: Pot Luck Dinner <u>7:00 pm</u>: Elections <u>7:20 pm</u>: SPEAKER: Pamela Menichol of Church St Flowers, Barry's Bay <u>TOPIC</u>: Winter Decorations

